



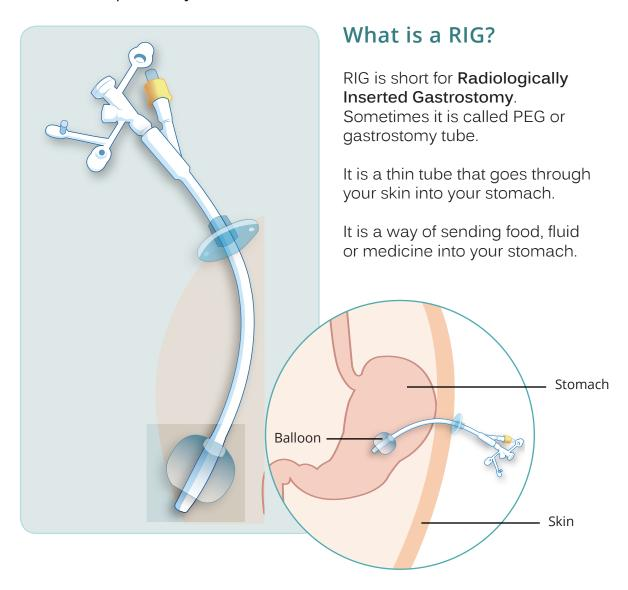
Institut-Hôpital neurologique de Montréal Montreal Neurological Institute-Hospital

Table of Contents

Introduction	4	
What is a RIG?	4	
Why do I need it?	5	
What do I need to know before I decide?	6	
What are the benefits?	7	
What are the risks?	8	
What are the limits?	10	
How long will I have it?	11	
What are my other options?	12	
Alerting my healthcare team	13	
The RIG procedure	14	
How to prepare?	14	
What will happen?	15	
The following days	20	
Acknowledgments	22	
Looking for more information?		

Introduction

This booklet will cover what you need to know about the RIG procedure, how it works, its limits, benefits, as well as other options. Your treatment team will review this with you closely. They will help you decide the best treatment option for you.



Why do I need it?

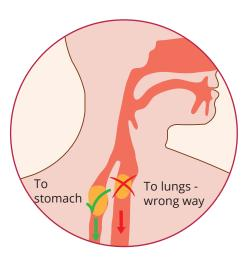
A RIG can help:

If you have trouble swallowing

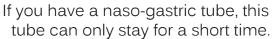


Obstruction

If you have a blockage at the back of your throat, in your mouth or in your esophagus, which prevents food from getting into your stomach



If there is a risk of food and drink going the wrong way into your lungs.







What do I need to know before I decide?

Before you decide if you want to have the tube put in, a doctor will tell you about the procedure and talk to you about the risks and benefits. Please do not be afraid to ask questions. This is your chance to make sure you understand and agree with what will happen.

If you decide to go ahead, you will be given a date and time for the tube to be put in. If you are going home after the procedure, you will need to arrange for someone to drive you.

What are the benefits?

Getting a RIG can help you:

• Lower the risk of food and drink 'going the wrong way' into your lungs



• RIG tubes can be tucked away under your clothes - no one will know you have one unless you choose to tell them



• Keep you well hydrated when it is unsafe for you to drink

• Get the calories and nutrients that you need

• Safer and more comfortable than a tube in your nose.



• Take your medications (they are given through your RIG tube). Consult your pharmacist about which medications can be given through your tube

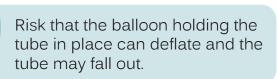
• Keep your weight stable

What are the risks and problems?

Although the procedure is quite safe and major problems are rare, there are risks involved. If you have a major problem you need to talk to your doctor or nurse.

Minor problems

Leakage or infection around the tube. This can lead to red and sore skin.



The tube may become blocked.

Larger problems

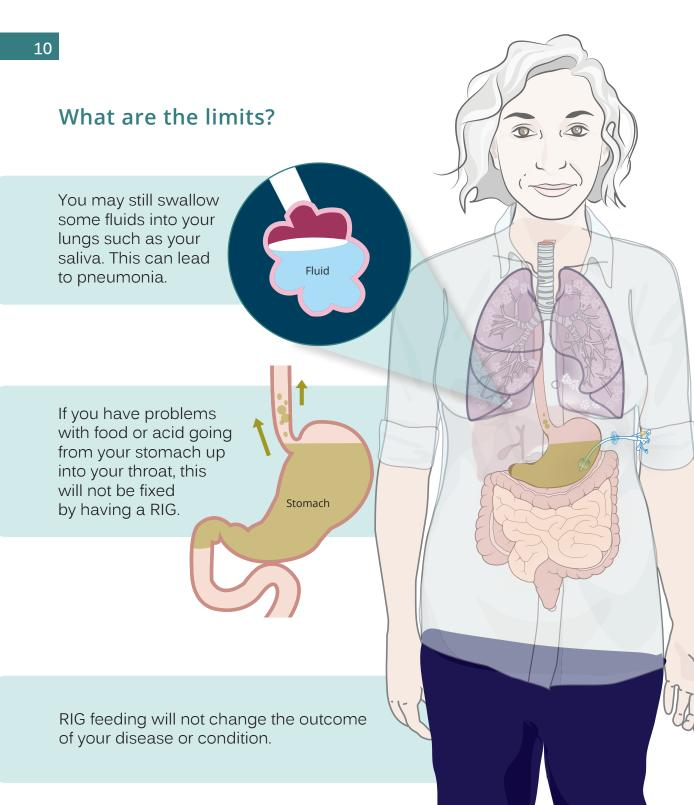
Some people (6 out of 100) develop one of these problems.



Less than 1 in 100 people die from having a RIG placed. If the tube cannot be placed safely in your stomach, a member of your healthcare team will talk about other options with you.

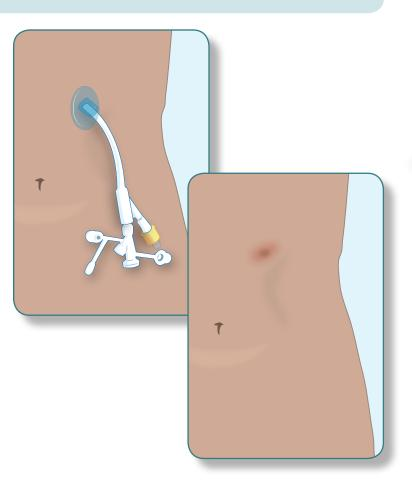
It is important that you are aware of and understand these risks and benefits before you agree to have a RIG tube put in. Your healthcare team will talk about this with you.





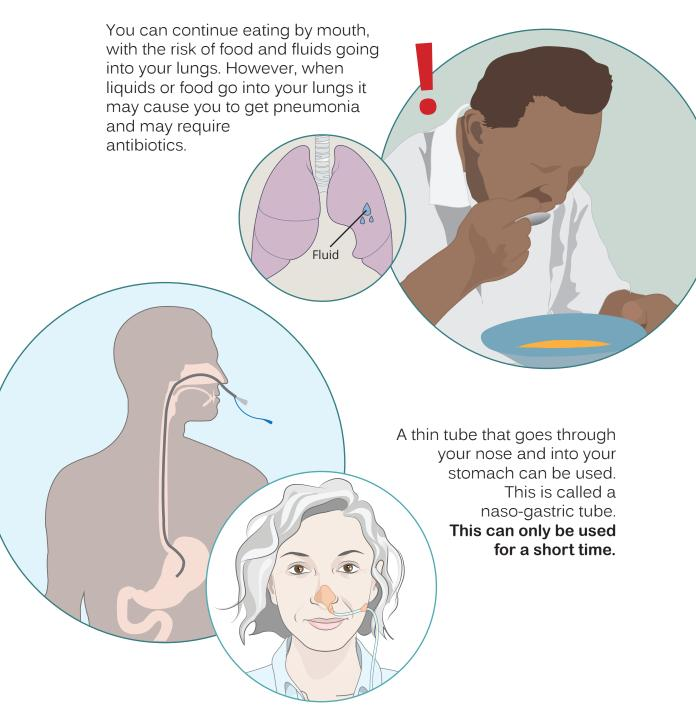
How long will I have it?

Sometimes a RIG can be removed if your ability to swallow returns. Sometimes the RIG will stay in for good.





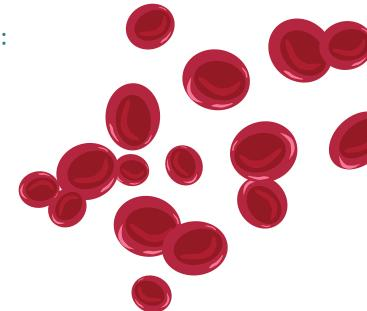
What are my other options?



Alerting my Healthcare Team

Tell your team if you are:

- Diabetic
- Pregnant
- Allergic to any medications
- Have had any reaction to dye used in X-ray
- Taking any blood thinners



Have a list of all medications you are taking

This should be reviewed in case any need to be stopped before the procedure. For example, blood thinners need to be stopped a few days before the procedure.

You can ask your pharmacist to print you a list of any medications you are taking.



The RIG Procedure

How to prepare:

- Bring a list of medications you are taking
- On the day of the procedure take the medication your doctor approved with a bit of water.



- Do not eat or drink for 12 hours before the procedure
- Stop tube-feeding 12 hours before the procedure
- Stop blood thinners as instructed by your healthcare team

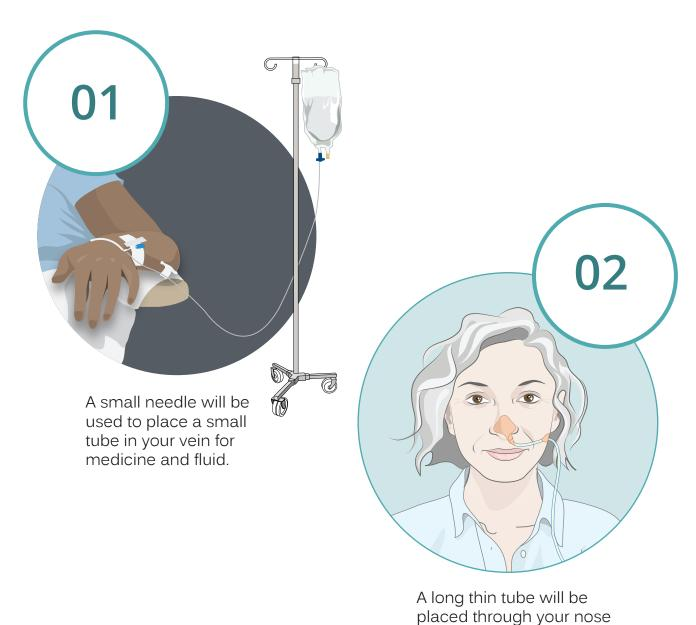






12 hours before procedure

What will happen?



into your stomach.

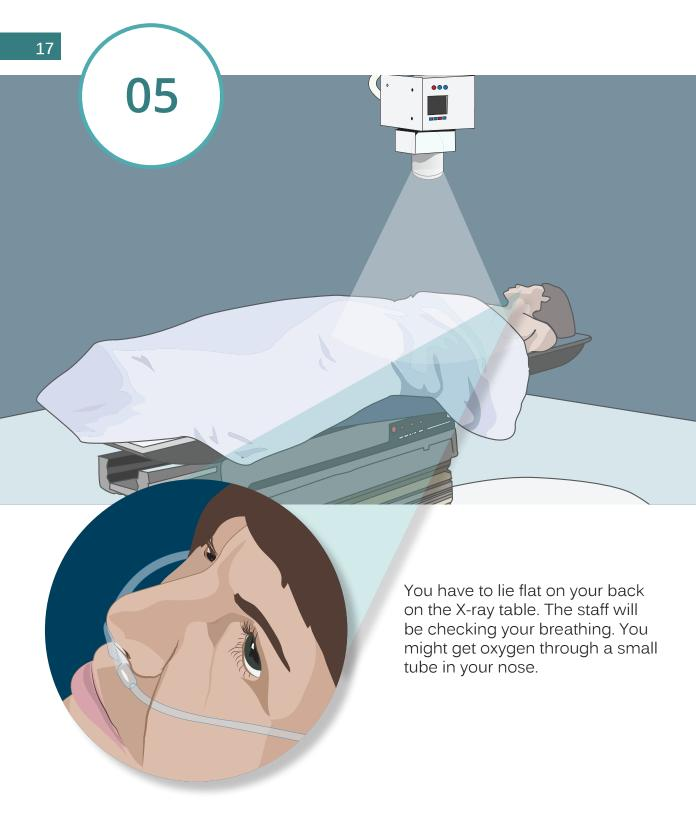


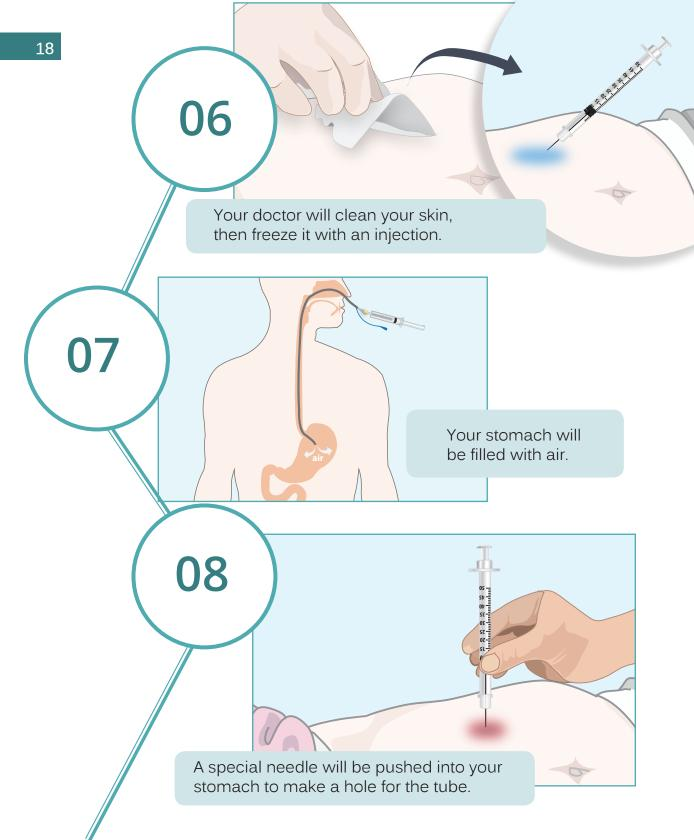
03

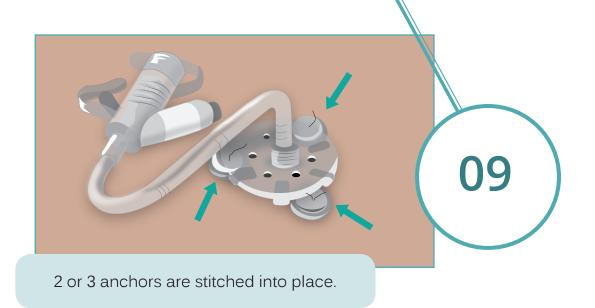
You will go to the X-ray department. Once in the X-ray department you may be asked again if you fully understand the procedure. You will be asked to sign a consent form.



The RIG will be put in by a special doctor called an "Interventional Radiologist". You do not need to be 'put to sleep' for this procedure. A medication may be used to help you relax and they may also give you some pain medication. These are given through the small tube in your hand or arm.







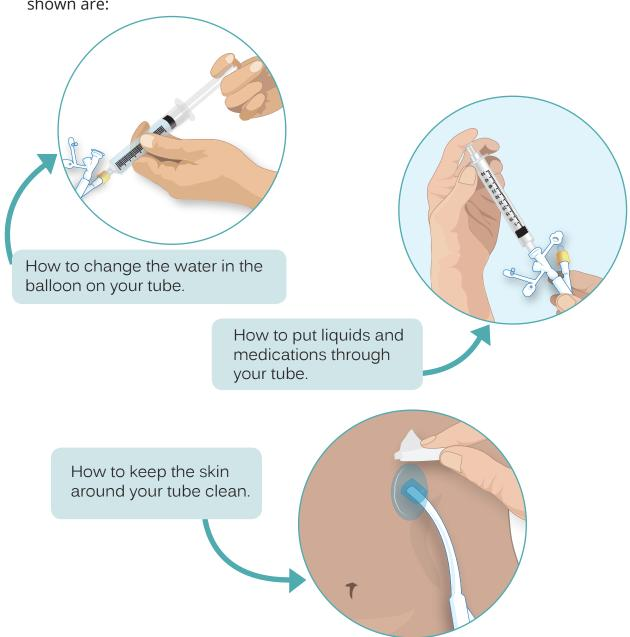



You might feel a pressure or pain, which will improve over time.

When the tube is first placed you may feel some mild pain around the area. This gets better with time and you can be given pain medication until it gets better.

The following days

Over the next few days you and your family will be shown how to care for your RIG tube by your healthcare team. The main things you will need to be shown are:





Acknowledgements

Developed by:

Toni Vitale, Nurse Clinician Rosa Sourial, Clinical Nurse Specialist

Contributions by:

Eileen Beany Peterson, Librarian Anne Mooney, Nursing Team Leader David Valenti, MD Jenny Gaboury, Masters in Nursing Student

IMPORTANT: PLEASE READ

Information provided by this booklet is for educational purposes.
It is not intended to replace the advice or instruction of a professional healthcare practitioner, or to substitute medical care.

Contact a qualified healthcare practitioner if you have any questions concerning your care.

This pamphlet has been inspired by "Having a RIG tube inserted: Information for patients and carers", by the Queen Elizabeth Hospital Birmingham, NHS Foundation Trust

We would like to thank the MUHC Patient Educaiton Office for their support throughout the development of this material including the design, layout and the creation of all the the images.

© Copyright 15 March 2020, McGill University Health Centre. This document is copyrighted. Reproduction in whole or in part without express written permission from patienteducation@muhc.mcgill.ca is strictly prohibited.



This material is also available through the MUHC Patient Education Office website www.muhcpatienteducation.ca

Come to the Neuro-Patient Resource Centre

Montreal Neurological Hospital Room 354 Telephone: 514-398-5358

For intormation on:

NEUROLOGICAL PROBLEMS
BRAIN, NERVE OR SPINE SURGERY
CHRONIC ILLNESS
CAREGIVING
DEPRESSION AND ANXIETY
GRIEF
COMMUNITY GROUPS
GOVERNMENT PROGRAMS

Or visit our website at: www.infoneuro.mcgill.ca